



# **CWF 5001 SUSPENDED**

### HAND DRAWN CURTAIN TRACK SYSTEM

The 5001 (6 mm) Suspended track system is developed for technical curtain solutions in hospitals and health care facilities. Whether for light weight or heavy weight curtain solutions, the cubicle track has a wide variety of flexible options. 5001 is popular as roomdivider, for ceiling curtains and for bathrooms as well.

### **FEATURES**







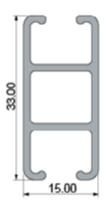








### TECHNICAL INFO



Applications: Healthcare Use: Cubicle rail, Shower rail Material: Aluminium alloy 6060/T6 Accessories: Plastic/metal

Accessories : Plastic/meta Track width : 6 mm

Ext. dimensions: 15 mm x 33 mm

Length: 600cm Thickness: 1.0-1.2 mm Load: Maximum 15kg\* Bending: 11 cm radius Recommended glider: 5739/K 5001 Suspended Standards (unless specified):

- Split draw
- Wall-to-wall brackets
- 1m Ceiling stay

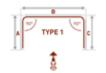
#### AVAILABLE COLOURS







# BENDING OPTIONS














\*If the curtain track is made with bends, the maximum weight limit will be halved.








# **ACCESSORIES / 5001 SUSPENDED / HAND DRAWN**



## ACCESSORIES / 5001 SUSPENDED / HAND DRAWN



#### SEE NEXT PAGE FOR 5001 ANTILIGATURE ACCESSORIES





# **CWF 5001 ANTI-LIGATURE**

### **ACCESSORIES**

